### **FABRIC POP UP COUNTER**

#### Size Available 🔽

Dimensions - H 102 x W 106.5 x D 40cm

Printed Graphic - H 99.5 x W 168.5cm (including sides)

#### Recommended Media 🗲

210gsm Display Polyester 230gsm Display Polyester 260gsm Display Polyester

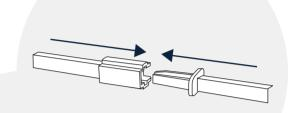


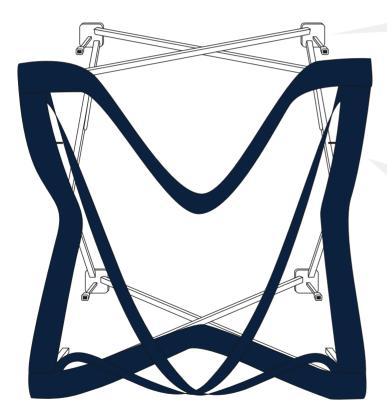
#### **ASSEMBLY INSTRUCTIONS**

Remove product from carry case.

# 

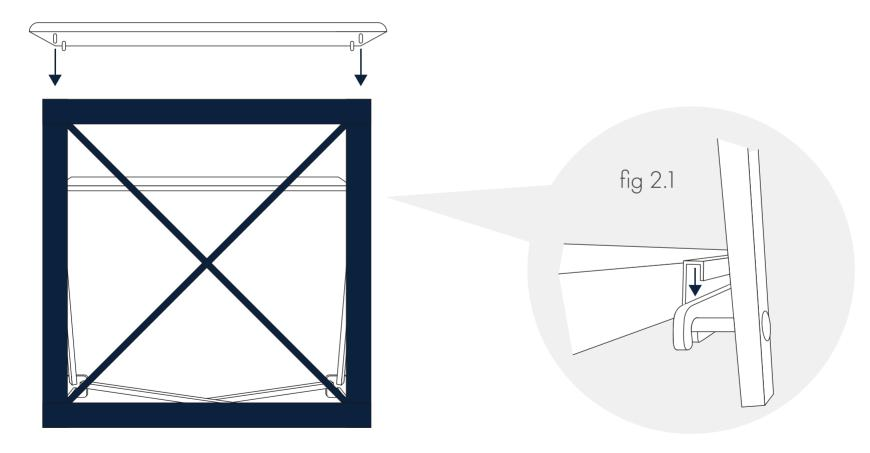
Expand the counter frame and secure with the 4 locking arms at each corner and rotate shelf supports to the locked position.





## 2

Position and secure shelf onto shelf supports (fig 2.1) then position table top on the top 4 locations of the frame.



### 3

Attach your textile graphic to the framework using the hook & loop fasteners which are placed around the perimeter of the frame and graphic. Ensure you keep the fabric as straight as possible as you afix to each corner.

